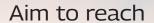
FUND



the peak of financial growth

Mahindra Manulife **Aggressive Hybrid Fund**

(An open ended hybrid scheme investing predominantly in equity and equity related instruments)

October 31, 2024

Why invest in this Scheme ?



Balanced portfolio with growth focus



Data as on October 31, 2024

Security selection through robust process frameworks



Suitable for planning long term goals

Scheme Positioning

- Tactical allocations across asset class adaptive to market cycles
- Higher equity allocation to companies with high growth potential from across market caps
- High emphasis on quality of debt securities through a robust credit risk appraisal process

12 Month Market Capitalization Trend (% to Equity Holdings)



As per the Market Capitalization data provided by AMFI (In line with the applicable SEBI guidelines)

Top 5 Sectors of the scheme@ (% to Net Assets)

Sector	MMAHF*	CRISIL Hybrid 35+65 Aggressive Index
Financial Services	24.29%	30.13%
Information Technology	6.94%	10.44%
Oil Gas & Consumable Fuels	6.33%	8.84%
Fast Moving Consumer Goods	5.99%	7.62%
Automobile And Auto Components	5.62%	7.29%

[®]For the equity portion *Mahindra Manulife Aggressive Hybrid Fund

Portfolio Information

Annualised Portfolio YTM*1A	7.49%²				
Macaulay Duration^	4.88 years²				
Modified Duration^	4.68 ²				
Residual Maturity^	9.39 years ²				
Portfolio Turnover Ratio (Last 1 year)	0.84				
As on (Date)	October 31, 2024				
Standard Deviation	11.09%				
Beta	1.12				
Sharpe Ratio#	0.77				
Jenson's Alpha	0.2194				

^{*}In case of semi annual YTM it will be annualised *For debt component

#Risk-free rate assumed to be 6.61% (MIBOR as on 31-10-24) - Source: www.mmda.org

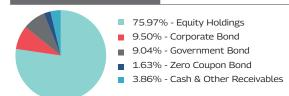
¹Yield to maturity should not be construed as minimum return offered by the Scheme; ²Calculated amount invested in debt securities (including accrued interest), deployment of funds in TREPS and Rev. Repo and net receivable / payable.

Calculated for the period since inception till October 31, 2024. | Data Source: ICRA Analytics, Bloomberg | Data as on October 31, 2024 | N.A.: Net Assets

Portfolio Update for the Month

- Key Overweight sectors/Industries include Construction, Capital Goods and Consumer Services sector vs the Scheme's Benchmark
- Key Underweight sectors /Industries include Metals & Mining, Power and Finance vs the Scheme's Benchmark

Asset Allocation (%)



Data as on October 31, 2024

Top 10 Equity Holdings (as on October 31, 2024)

Security	% of Net Assets
HDFC Bank Limited	6.42%
ICICI Bank Limited	6.33%
Reliance Industries Limited	3.91%
Infosys Limited	3.79%
State Bank of India	3.03%
Larsen & Toubro Limited	2.96%
Axis Bank Limited	2.37%
Bharti Airtel Limited	2.09%
UltraTech Cement Limited	1.75%
Hindustan Unilever Limited	1.73%
Total	34.39%

Top 5 Debt Holdings (as on October 31, 2024)

Security	% to Net Assets		
7.3% GOI (MD 19/06/2053) (SOV)	2.34%		
Bharti Telecom Limited (CB)	1.65%		
7.1% GOI (MD 08/04/2034) (SOV)	1.63%		
Tata Motors Finance Limited (ZCB)	1.63%		
7.34% GOI (MD 22/04/2064) (SOV)	1.43%		
Total	8.68%		

CP - Commercial Paper, CD - Certificate of Deposit, CB - Corporate Bond, SOV- Sovereign

Investment Objective:

The Scheme seeks to generate long term capital appreciation and also income through investments in equity and equity related instruments and investments in debt and money market instruments. However, there can be no assurance that the investment objective of the Scheme will be achieved. The Scheme does not assure or guarantee any returns.

Fund Manager:

Ms. Fatema Pacha (Equity) | Total Experience: 18 years

Experience in managing this fund: 4 years (Managing since October 16, 2020)

Mr. Manish Lodha (Equity) | Total Experience: 23 years Experience in managing this fund: 3 years and 10 months (Managing since December 21, 2020)

Mr. Rahul Pal (Debt) | Total Experience: 22 years

Experience in managing this fund: 5 years and 3 month (Managing

since July 19, 2019)

Mr. Amit Garg (Debt) | Total Experience: 19 years

Experience in managing this fund: 6 months (Managing since May

02, 2024)

Date of allotment: July 19, 2019

Benchmark: CRISIL Hybrid 35+65 Aggressive Index

Option: IDCW (IDCW Option will have IDCW Reinvestment (D) & IDCW Payout facility) and Growth (D) D-Default

Minimum Application Amount: Rs. 1,000/- and in multiples of Re. 1/-thereafter

Minimum Weekly & Monthly SIP Amount: Rs 500 and in multiples of Re. 1/thereafter

Monthly AAUM as on October 31, 2024 (Rs. in Cr.): 1,469.29 Monthly AUM as on October 31, 2024 (Rs. in Cr.): 1,465.17

Entry Load: Not applicable

Exit Load: 10% of the units allotted shall be redeemed without any exit load, on or before completion of 3 months from the date of allotment of Units.

Any redemption in excess of the above limit shall be subject to the following exit load:

- An exit load of 1% is payable if Units are redeemed / switched-out on or before completion of 3 months from the date of allotment of Units;
- Nil If Units are redeemed / switched-out aftercompletion of 3 months from the date of allotment of Units

Significant Portfolio changes of the Current Month

Fresh Additions		Complete Exits			
Security Security		Security			
Bajaj Finserv Limited	National Aluminium Company Limited	Century Textiles & Industries Limited	-		
Cipla Limited	Pidilite Industries Limited	Colgate Palmolive (India) Limited	-		
Mahindra & Mahindra Limited	Titan Company Limited	Oil India Limited	-		
Max Healthcare Institute Limited	-	Zomato Limited	-		

Note: The companies/stock(s) referred above are only for the purpose of disclosure of significant portfolio changes during the month and should not be construed as recommendation to buy/sell/ hold. The fund manager may or may not choose to hold these companies/stocks, from time to time. Investors are requested to consult their financial, tax and other advisors before taking any investment decision(s). Data as on October 31, 2024

Scheme Performance (as on October 31, 2024)

Mahindra Manulife Aggressive Hybrid Fund	CAGR Returns (%)				Value of Investment of ₹ 10,000*				NAV / Index Value	
	1 Year	3 Years	5 Years	Since Inception	1 Year (₹)	3 Years (₹)	5 Years (₹)	Since Inception	(as on October 31, 2024)	
Regular Plan - Growth Option	33.70	15.52	18.98	19.84	13,381	15,435	23,869	26,055	26.0554	
CRISIL Hybrid 35+65 Aggressive Index^	25.57	11.89	15.10	15.07	12,565	14,020	20,221	21,018	19,907.10	
Nifty 50 TRI^^	28.30	12.35	16.61	16.62	12,839	14,195	21,582	22,559	35,971.14	

ABenchmark AAdditional Benchmark. CAGR - Compounded Annual Growth Rate. Inception/Allotment date: 19-Jul-19. Past performance may or may not be sustained in future and should not be used as a basis of comparison with other investments. Since inception returns of the scheme is calculated on face value of Rs. 10 invested at inception. The performance details provided above are of Growth Option under Regular Plan. Different Plans ie Regular Plan and Direct Plan under the scheme has different expense structure. Based on standard investment of Rs. 10,000 made at the beginning of the relevant period. Ms. Fatema Pacha is managing this scheme since October 16, 2020. Mr. Manish Lodha is managing this fund since December 21, 2020. Mr. Amit Garg is managing the scheme since May 02, 2024.

SIP Performance (as on October 31, 2024)

SIP Investment	Total Amount Invested (₹)	Regula	gular Plan CRISIL Hybrid 35+65 Aggressive Index^			Nifty 50 TRI^^		
Period		Market Value (₹)	CAGR Returns (%)	Market Value (₹)	CAGR Returns (%)	Market Value (₹)	CAGR Returns (%)	
1 Year	1,20,000	1,33,925	22.15	1,29,215	14.51	1,29,344	14.72	
3 Years	3,60,000	4,94,207	21.68	4,57,071	16.12	4,64,025	17.19	
5 Years	6,00,000	10,16,699	21.22	9,00,506	16.24	9,55,908	18.69	
Since Inception	6,30,000	10,93,321	21.06	9,64,306	16.18	10,25,112	18.55	

ABenchmark MAdditional Benchmark. CAGR - Compounded Annual Growth Rate. Inception/Allotment date: 19-Jul-19. Past performance may or may not be sustained in future and should not be used as a basis of comparison with other investments. Returns greater than 1 year period are compounded annualized. For SIP returns, monthly investment of equal amounts invested on the 1st business day of every month has been considered. CAGR Returns (%) are computed after accounting for the cash flow by using the XIRR method (investment internal rate of return).

Distributed by:

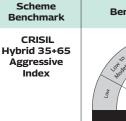
Disclaimer: Readers of this material should rely on information / data arising out of their own investigations and advised to seek independent professional advice and arrive at an informed decision before making any investments. Neither Mahindra Manulife Investment Management Private Limited nor Mahindra Manulife Trustee Private Limited, its directors or associates shall be liable for any damages that may arise from the use of the information contained herein.

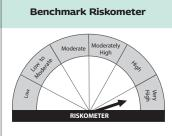
Get in Touch: Unit No. 204, 2nd Floor, Amiti Building, Piramal Agastya Corporate Park, LBS Road, Kamani Junction, Kurla (W), Mumbai – 400 070. Phone: +91-22-66327900, Fax: +91-22-66327932

Toll Free No.: 1800 419 6244 Website: www.mahindramanulife.com

Scheme Name	This Product is Suitable for investors who are seeking**
Mahindra Manulife Aggressive Hybrid	Long term capital appreciation and generation of income;
Fund	 Investment in equity and equity related instruments and debt and money market instruments.







^{**}Investors should consult their financial advisers if in doubt about whether the product is suitable for them.

Scheme Name	Scheme	Fund Manager(s)	Managing	CAGR Returns (%)		
	Inception Date		since	1 yr	3 yrs	5 yrs
Mahindra Manulife ELSS Tax Saver Fund - Reg - Growth	18-Oct-16	Ms. Fatema Pacha	16-Oct-20	28.73	13.35	18.31
		Mr. Manish Lodha	21-Dec-20	20.73	15.55	10.51
Nifty 500 TRI^				36.22	15.71	19.75
Mahindra Manulife Multi Cap Fund - Reg - Growth	11-May-17	Mr. Manish Lodha	21-Dec-20	40.24	18.18	24.63
		Ms. Fatema Pacha	16-Oct-20			
Nifty 500 Multicap 50:25:25 TRI^	12.11		240.04	39.56	18.58	23.46
Mahindra Manulife Consumption Fund - Reg - Growth	13-Nov-18	Mr. Navin Matta ^{££}	24-Oct-24	36.89	18.34	17.23
Nifty India Consumption TDIA		Ms. Fatema Pacha	21-Dec-20	20.07	10.06	10.57
Nifty India Consumption TRI^ Mahindra Manulife Mid Cap Fund - Reg - Growth	30-Jan-18	Mr. Krishna Sanghavi ^{££}	24-Oct-24	39.07	18.86	18.57
Mailliula Mailutie Mid Cap Fund - Reg - Glowth	30-Jan-18	Mr. Manish Lodha	21-Dec-20	49.45	23.70	27.59
Nifty Midcap 150 TRI^		THE HAMBIT LOUIS	21 BCC 20	44.01	23.21	28.45
Mahindra Manulife Equity Savings Fund - Reg - Growth	01-Feb-17	Mr. Manish Lodha (Equity Portion)	21-Dec-20		20.22	20.10
		Mr. Renjith Sivaram (Equity Portion)	03-Jul-23			
		Mr. Rahul Pal (Debt Portion)	05-Jan-24	15.45	7.91	11.21
		Mr. Pranav Patel#	Since inception			
		i ii. i ranav i acci	Since inception			
Nifty Equity Savings TRI [^]	45.4		24.5	14.90	8.56	10.07
Mahindra Manulife Large Cap Fund - Reg - Growth	15-Mar-19	Ms. Fatema Pacha	21-Dec-20	31.16	11.66	15.59
Nifty 100 Index^	30 D 10	Mr Maniele Ledle	21 Dec 20	32.97	13.13	17.04
Mahindra Manulife Large & Mid Cap Fund - Reg - Growth	30-Dec-19	Mr. Manish Lodha	21-Dec-20	34.84	15.97	-
NIFTY Large Midcap 250 TRI^ Mahindra Manulife Arbitrage Fund - Reg - Growth	24-Aug-20	Mr. Navin Matta ^{££}	24-Oct-24	38.47	18.19	-
mannara manume Arbitrage Fullu - Reg - Glowth	24-Aug-20	(Equity Portion)	24-001-24			
		Mr. Manish Lodha (Equity Portion)	21-Dec-20	5.96	4.79	-
		Mr. Rahul Pal (Debt Portion)	Since inception			
Nifty 50 Arbitrage Index^				7.16	6.24	-
Mahindra Manulife Focused Fund - Reg - Growth	17-Nov-20	Mr. Krishna Sanghavi	Since inception	42.58	19.48	_
		Ms. Fatema Pacha	21-Dec-20	42.36	19.46	-
Nifty 500 Index TRI^				36.22	15.71	-
Mahindra Manulife Flexi Cap Fund - Reg - Growth	23-Aug-21	Ms. Fatema Pacha	Since inception	31.11	15.39	_
		Mr. Manish Lodha				
Nifty 500 TRI [^]				36.22	15.71	-
Mahindra Manulife Liquid Fund - Reg - Growth	04-Jul-16	Mr Rahul Pal	Since inception	7.36	6.21	5.30
CDICIL Limited Dallet A Lindon		Mr. Amit Garg	08-Jun-20	724	6.20	F 2 F
CRISIL Liquid Debt A-I Index^	45 Fab 47	Ma Debut Del	Cines in soution	7.34	6.28	5.35
Mahindra Manulife Low Duration Fund - Reg - Growth CRISIL Low Duration Debt A-I Index^	15-Feb-17	Mr Rahul Pal	Since inception	7.17 7.71	5.64	5.36 6.02
Mahindra Manulife Ultra Short Duration Fund - Reg -	17-Oct-19	Mr Rahul Pal	Since inception	7.71	6.33	6.02
Growth	17-000-19	Mr. Amit Garg	08-Jun-20	7.27	5.98	5.51
CRISIL Ultra Short Duration Debt A-I Index^		Till Gaig	00 3411 20	7.67	6.49	5.87
Mahindra Manulife Overnight Fund - Reg - Growth	23-Jul-19	Mr Rahul Pal	Since inception			
		Mr. Amit Garg	08-Jun-20	6.63	5.75	4.77
CRISIL Liquid Overnight Index^		U		6.77	5.90	4.92
Mahindra Manulife Dynamic Bond Fund - Reg - Growth	20-Aug-18	Mr. Rahul Pal	Since inception	9.29	4.80	4.62
CRISIL Dynamic Bond A-III Index^			-	9.79	5.86	6.86
Mahindra Manulife Short Duration Fund - Reg - Growth	23-Feb-21	Mr. Rahul Pal	Since inception	8.04	5.40	
		Mr. Pranav Patel#	05-Jan-24	0.04	3.40	
CRISIL Short Duration Debt A-II Index^				8.08	5.95	-
Mahindra Manulife Balanced Advantage Fund - Reg -	30-Dec-21	Ms. Fatema Pacha (Equity Portion)				
Growth		Mr. Manish Lodha (Equity Portion)	Since inception	26.45	_	_
		Mr. Rahul Pal (Debt Portion)	1			
Nife CO I habrid Commonito Debt 50: 50 to do A		(2000 1 01 0011)		1075		
Nifty 50 Hybrid Composite Debt 50: 50 Index^				18.75	-	-
Mahindra Manulife Small Cap Fund - Reg - Growth	12-Dec-22	Mr. Krishna Sanghavi ^{££}	24-Oct-24	51.50	_	
		Mr. Manish Lodha	Since inception	31.3U	_	_
BSE 250 Small Cap TRI^				46.91	-	-
Mahindra Manulife Asia Pacific REIT FoF - Reg - Growth	20-Oct-21	Mr. Pranav Patel#	05-Jan-24			
		Mr. Amit Garg	Since inception	15.89	-4.84	-
		I II. AITIIC Garg	Sirice interputori		1	

[^]Benchmark CAGR - Compounded Annual Growth Rate. #Dedicated Fund Manager for Overseas Investments.

Past performance may or may not be sustained in future and should not be used as a basis of comparison with other investments. The performance details provided above are of Growth Option under Regular Plan. Different Plans i.e. Regular Plan and Direct Plan under the scheme has different expense structure. Mr. Rahul Pal manages 11 schemes, Ms. Fatema Pacha manages 8 schemes, Mr. Manish Lodha manages 11 schemes each of Mahindra Manulife Mutual Fund and Mr. Amit Garg is managing 5 schemes of Mahindra Manulife Mutual Fund. The performance data for the schemes which have not completed one year has not been provided Performance as on October 31, 2024.

Disclaimer: Readers of this material should rely on information / data arising out of their own investigations and advised to seek independent professional advice and arrive at an informed decision before making any investments. Neither Mahindra Manulife Investment Management Private Limited nor Mahindra Manulife Trustee Private Limited, its directors or associates shall be liable for any damages that may arise from the use of the information contained herein.

Get in Touch: Unit No. 204, 2nd Floor, Amiti Building, Piramal Agastya Corporate Park, LBS Road, Kamani Junction, Kurla (W), Mumbai - 400 070. Phone: +91-22-66327900, Fax: +91-22-66327932, Toll Free No.: 1800 419 6244 Website: www.mahindramanulife.com

The performance data for the schemes which have not completed one year has not been provided. Performance as on October 31, 2024 EFPursuant to change in Fund Management Responsibilities, the scheme shall be managed by Mr. Krishna Sanghavi effective October 24, 2024.

EEPursuant to change in Fund Management Responsibilities, the scheme shall be managed by Mr. Navin Matta effective October 24, 2024.